

Diesel Product Line

208-600 Volt

Standby

60 Hz / 1800 RPM

250 kWe

VD250-01

Ratings

	240V	208V	240V	480V	600V
Phase	1	3	3	3	3
PF	1.0	0.8	0.8	0.8	0.8
Hz	60	60	60	60	60
Generator Model	S4L1D-D41	S4L1D-D41	S4L1D-G41	S4L1D-C41	S4L1S-C4
Connection	12 LEAD DD	12 LEAD WYE	12 LEAD DELTA	12 LEAD WYE	4 LEAD WYE
kWe	250	250	250	250	250
AMPS	1042	868	753	376	301
Temp Rise	125°C / 40°C	125°C / 40°C	125°C / 40°C	125°C / 40°C	125°C / 40°C

Standard Equipment

Engine

- Radiator Cooled Unit Mounted (55°C)
- Radiator Duct Flange (OPU Only)
- Blower Fan & Fan Drive
- Starter & AlternatorOil Pump & Filter
- Oil Drain Extension w/Valve
- Governor Electronic Isochronous
- 24V Battery System & Cables
- Air Cleaner (Dry Single Stage)
- Critical Grade Silencer Mounted
- Flexible Fuel Connector
- EPA Certified Tier 3

Generator

- Brushless Single Bearing
- Automatic Voltage Regulator
- \pm 0.50% Voltage Regulation
- 4 Pole, Rotating Field
- 125°C Standby Temperature Rise
- 100% of Rated Load One Step
- 5% Maximum Harmonic Content
- NEMA MG 1, IEEE and ANSI Standards Compliance for Temperature Rise

Additional

- Single Source Supplier
- UL 2200 & cUL Listed
- CSA Certified
- Seismic Certified to IBC 2021
- NFPA 110 / CSA C282 Compliant
- Microprocessor Based Digital Control Panel Mounted in NEMA 12 Enclosure
- Base Formed Steel
- Main Line Circuit Breaker Mounted & Wired
- Battery Charger 24V 5 Amp
- Jacket Water Heater -20°F 4000W 240V w/Isolation Valves
- Vibration Isolation Mounts
- 2 Year / 2000 Hour Standby Warranty
- Standard Colors White / Gray

250 kWe



Application Data

Engine				
Manufacturer:	Volvo Penta	Displacement - Cu. In. (lit):	780 (12.8)	
Model:	TAD1350GE	Bore - in. (cm) x Stroke - in. (cm):	5.16 (13.1) x 6.22 (15.8)	
Туре:	4-Cycle	Compression Ratio:	18.1:1	
Aspiration:	Turbo Charged, CAC	Rated RPM:	1800	
Cylinder Arrangement:	6 Cylinder Inline	Max HP Stby (kWm):	382 (285)	
Exhaust System			Standby	
Gas Temp. (Stack): °F (°C)			824 (440)	
Gas Volume at Stack Temp: CFM (m³/	/min)		1,928 (54.6)	
Maximum Allowable Exhaust Restrict	ion: in. H2O (kPa)		40.0 (10.0)	
Cooling System				
Ambient Capacity of Radiator: °F (°C)			131 (55.0)	
Maximum Allowable Static Pressure	on Rad. Exhaust: in. H2O (kPa)	0.50 (0.12)		
Water Pump Flow Rate: GPM (lit/min)		87.0 (329)		
Heat Rejection to Coolant: BTUM (kW)	7,734 (135)		
Heat Rejection to CAC: BTUM (kW)		3,981 (69.7)		
Heat Radiated to Ambient: BTUM (kW	()	5,085 (89.0)		
Air Requirements				
Aspirating: CFM (m³/min)			840 (23.8)	
Air Flow Required for Rad. Cooled Un	it: CFM (m³/min)		11,449 (324)	
Air Flow Required for Heat Exchanger	/Rem. Rad. CFM (m³/min)	Consult Factory For Remote Cooled Applications		
Fuel Consumption				
At 100% of Power Rating: gal/hr (lit/hr	r)		18.4 (69.7)	
At 75% of Power Rating: ft3/hr (m3/hr	()	14.2 (53.9)		
At 50% of Power Rating: ft3/hr (m3/hr	()	9.99 (37.8)		
Fluids Capacity				
Total Oil System: gal (lit)			9.50 (36.0)	
Engine Jacket Water Capacity: gal (lit)			5.28 (20.0)	
System Coolant Capacity: gal (lit)			11.6 (44.0)	

Deration Factors: Rated Power is available up to 9,842 Ft (3,000 m) at ambient temperatures to 122°F (50°C). Consult factory for site conditions above these parameters.

Diesel Product Line

250 kWe



Four Configurable Status LEDs

DCP7310 Control Panel

Standard Features

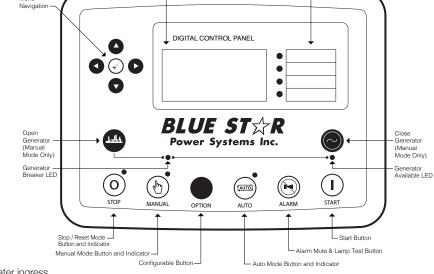
- Digital Metering
- Engine Parameters
- Generator Protection Functions
- Engine Protection
- CAN Bus (J1939) ECU Communications
- Windows-Based Software
- Multilingual Capability
- Remote Communications to DSE2548 Remote Annunciator
- 8 Programmable Contact Inputs
- 10 Contact Outputs
- RS485 Communicator Interface
- cULus Listed, CE Approved
- Event Recording
- IP 65 rating (with supplied gasket) offers increased resistance to water ingress
- NFPA 110 Level 1 Compatible

Weights / Dimensions / Sound Data

L x W x H	Weight Ibs		
120 x 66 x 80 in	6,600		
156 x 66 x 94 in	7,825		
156 x 66 x 94 in	7,900		
196 x 66 x 94 in	8,200		
	120 x 66 x 80 in 156 x 66 x 94 in 156 x 66 x 94 in		

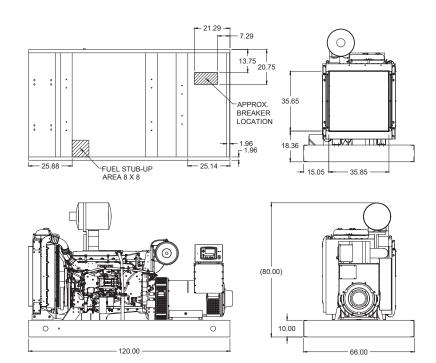
Please allow 6-12 inches for height of exhaust stack.

	No Load	Full Load
OPU	86 dBA	88 dBA
Level 1	83 dBA	85 dBA
Level 2	77 dBA	79 dBA
Level 3	69 dBA	71 dBA



Module Display

Menu

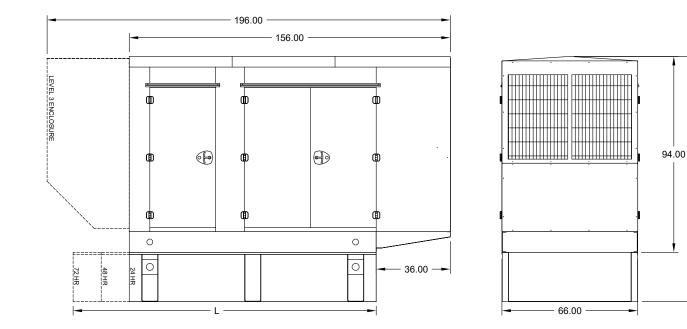


Diesel Product Line

BLUE ST R Power Systems Inc.

250 kWe

Enclosures & Fuel Tanks



 All enclosure models are 200 MPH wind rating certified in accordance with IBC2021 and ASCE/SEI 7-16 standards. 		24 Hour 540 Gallon	48 Hour 1080 Gallon	72 Hour 1620 Gallon
 Level 2 & 3 enclosures include sound attenuation foam 	L	120.00	162.00	228.00
 Level 3 enclosure includes frontal sound & exhaust hood. 	-			
 Enclosure height does not include exhaust stack. 	Н	118.00	130.00	130.00

American Owned

Н



Notes

- All specification sheet dimensions are represented in inches.
- All drawings based on standard 480 volt standby generator. Lengths may vary with other voltages. All drawings and dimensions subject to change without notice.
- All enclosures and fuel tanks are based on the standard unit configuration. Any requested deviation can change dimensions.
- Sound data is measured at 23 feet (7 meters) in accordance with ISO 8528-10.
- All materials and specifications subject to change without notice.

2250 Carlson Drive North Mankato, Minnesota 56003 Phone + 1 507 345 1776 bluestarps.com quote.bluestarps.com sales@bluestarps.com

Blue Star Power Systems, Inc.