# BLUE ST R Power Systems Inc.

Gaseous Product Line

208-600 Volt

NG500-02 60 Hz / 1800 RPM

500 kWe Standby

## Ratings

	208V	240V	480V	600V
Phase	3	3	3	3
PF	0.8	0.8	0.8	0.8
Hz	60	60	60	60
Generator Model	HCI534E	HCI534E	HCI534D	UCI224D
Connection	12 LEAD WYE	12 LEAD DELTA	12 LEAD WYE	4 LEAD WYE
kWe Nat (LP)	500 (N/A)	500 (N/A)	500 (N/A)	500 (N/A)
AMPS Nat (LP)	1737 (N/A)	1505 (N/A)	753 (N/A)	602 (N/A)
Temp Rise	125°C / 40°C	125°C / 40°C	125°C / 40°C	125°C / 40°C

## Standard Equipment

#### **Engine**

- Radiator Cooled Unit Mounted (50°C)
- Radiator Duct Flange (OPU Only)
- Blower Fan & Fan Drive
- Starter & Alternator
- Oil Pump & Filter
- Oil Drain Extension w/Valve
- Governor Electronic Isochronous
- 24V Battery System & Cables
- Air Cleaner (Dry Single Stage)
- Catalyst / Silencer Mounted
- Flexible Fuel Connector
- EPA Certified

#### Generator

- Brushless Single Bearing
- Automatic Voltage Regulator
- ± 0.50% Voltage Regulation
- 4 Pole, Rotating Field
- 125°C Standby Temperature Rise
- $-\,$  100% of Rated Load One Step
- 5% Maximum Harmonic Content
- NEMA MG 1, IEEE and ANSI Standards Compliance for Temperature Rise

#### Additional

- Single Source Supplier
- UL 2200 & cUL Listed
- CSA Certified
- Seismic Certified to IBC 2021
- NFPA 110 / CSA C282 Compliant
- Microprocessor Based Digital Control Panel
   Mounted in NEMA 12 Enclosure
- Base Structural Steel
- Main Line Circuit Breaker Mounted & Wired
- Battery Charger 24V 5 Amp
- Jacket Water Heater -20°F 5000W 240V w/Isolation Valves
- Vibration Isolation Mounts (Pad Type)
- 2 Year / 2000 Hour Standby Warranty
- Standard Colors White / Gray

NG500-02 1 of 4

# Gaseous Product Line

#### 500 kWe



51.0 (193)

## **Application Data**

Engine				
Manufacturer:	Power Solutions International	Displacement - Cu. In. (lit):	1336 (21.9)	
Model:	21.9LHO	Bore - in. (cm) x Stroke - in. (cm):	5.00 (12.8) x 5.60 (14.2)	
Туре:	4-Cycle	Compression Ratio:	10.5 : 1	
Aspiration:	Turbo Charged, CAC	Rated RPM:	1800	
Cylinder Arrangement:	12 Cylinder Vee	Max HP Stby (kWm):	764 (570)	
Exhaust System			Standby	
Gas Temp. (Stack): °F (°C)			1,244 (673)	
Gas Volume at Stack Temp: CFM (m³/min)			3,301 (93.4)	
Maximum Allowable Exhaust Restriction (Post Catalyst): in. H <sub>2</sub> O (kPa)			20.36 (5.08)	
Cooling System				
Ambient Capacity of Radiator: °F (°C)			122 (50.0)	
Maximum Allowable Static Pressure	Maximum Allowable Static Pressure on Rad. Exhaust: in. H <sub>2</sub> O (kPa)		0.50 (0.12)	
Water Pump Flow Rate: GPM (lit/min)		151 (572)		
Heat Rejection to Coolant: BTUM (k	<b>⟨</b> ₩)	32,152 (563)		
Heat Rejection to CAC: BTUM (kW)	Heat Rejection to CAC: BTUM (kW)		4,935 (86.4)	
Heat Radiated to Ambient: BTUM (kW)		9,869 (173)		
Air Requirements				
Aspirating: CFM (m³/min)		917 (26.0)		
Air Flow Required for Rad. Cooled Unit: CFM (m³/min)		39,995 (1,132)		
Air Flow Required for Heat Exchanger/Rem. Rad. CFM (m³/min)		Consult Factory For Remote Cooled Applications		
Fuel Consumption		Natura	al Gas LP	
At 100% of Power Rating: ft3/hr (m	3/hr)	5,33	0 (151) N/A	
At 75% of Power Rating: ft3/hr (m3/hr)		4,08	9 (116) N/A	
At 50% of Power Rating: ft3/hr (m3/hr)		2,937	7 (83.1) N/A	
Fuel Inlet Size: NPT			3.00"	
Fuel Pressure Required: in. H <sub>2</sub> O (kPa)			11.0 (2.75)	
Fluids Capacity				
Total Oil System: gal (lit)			10.6 (40.0)	
Engine Jacket Water Capacity: gal (lit)			12.0 (45.4)	

All calculations based on natural gas fuel.

System Coolant Capacity: gal (lit)

Deration Factors: Temperature: Derate 1.5% Per 10°F Over 77°F Air Inlet Temperature | Altitude: Derate 2.5% Per 1,000 ft Over 1,200 ft

NG500-02 2 of 4

## Gaseous Product Line

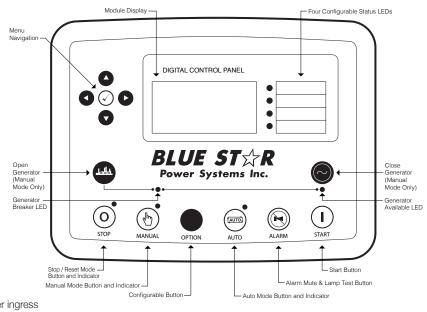
#### 500 kWe



### DCP7310 Control Panel

#### Standard Features

- Digital Metering
- Engine Parameters
- Generator Protection Functions
- Engine Protection
- CAN Bus (J1939) ECU Communications
- Windows-Based Software
- Multilingual Capability
- Remote Communications to DSE2548 Remote Annunciator
- 8 Programmable Contact Inputs
- 10 Contact Outputs
- RS485 Communicator Interface
- cULus Listed, CE Approved
- Event Recording
- IP 65 rating (with supplied gasket) offers increased resistance to water ingress
- NFPA 110 Level 1 Compatible

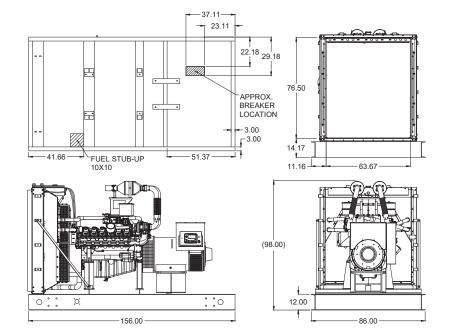


# Weights / Dimensions / Sound Data

	LxWxH	Weight Ibs	
OPU	156 x 86 x 98 in	11,450	
Level 1	156 x 86 x 110 in	13,200	
Level 2	156 x 86 x 110 in	13,300	
Level 3	228 x 86 x 110 in	14,025	

Please allow 6-12 inches for height of exhaust stack.

	No Load	Full Load	
OPU	85 dBA	88 dBA	
Level 1	82 dBA	86 dBA	
Level 2	77 dBA	80 dBA	
Level 3	73 dBA	75 dBA	



NG500-02 3 of 4

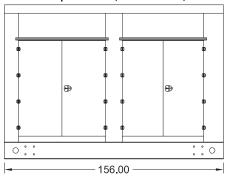
# Gaseous Product Line

#### 500 kWe

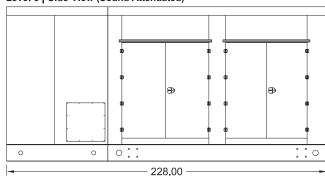


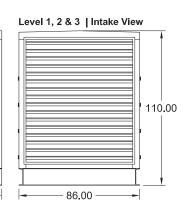
## **Enclosures**

Level 1 & 2 | Side View (Weather Proof)



Level 3 | Side View (Sound Attenuated)





- All enclosure models are 200 MPH wind rating certified in accordance with IBC2021 and ASCE/SEI 7-16 standards.
- Level 2 & 3 enclosures include sound attenuation foam
- Level 3 enclosure includes frontal sound & exhaust hood.
- Enclosure height does not include exhaust stack.

#### Notes

- All specification sheet dimensions are represented in inches.
- All drawings based on standard 480 volt standby generator. Lengths may vary with other voltages. All drawings and dimensions subject to change without notice.
- All enclosures are based on the standard unit configuration. Any requested deviation can change dimensions.
- Sound data is measured at 23 feet (7 meters) in accordance with ISO 8528-10.
- All materials and specifications subject to change without notice.



American Made

#### Blue Star Power Systems, Inc.

2250 Carlson Drive
North Mankato, Minnesota 56003
Phone + 1 507 345 1776
bluestarps.com
quote.bluestarps.com
sales@bluestarps.com

NG500-02 4 of 4