

# Gaseous Product Line

## 208-600 Volt

NG400-01	60 Hz / 1800 RPM
400 kWe	Standby

## Ratings

	208V	240V	480V	600V
Phase	3	3	3	3
PF	0.8	0.8	0.8	0.8
Hz	60	60	60	60
Generator Model	HCI534C	HCI534C	S4L1D-F41	HCI534C
Connection	12 LEAD WYE	12 LEAD DELTA	12 LEAD WYE	4 LEAD WYE
kWe Nat (LP)	400 (300)	400 (300)	400 (300)	400 (300)
AMPS Nat (LP)	1390 (1042)	1204 (903)	602 (452)	482 (361)
Temp Rise	125°C / 40°C	125°C / 40°C	125°C / 40°C	125°C / 40°C

# Standard Equipment

### Engine

- Radiator Cooled Unit Mounted (50°C)
- Radiator Duct Flange (OPU Only)
- Blower Fan & Fan Drive
- Starter & Alternator
- Oil Pump & Filter
- Oil Drain Extension w/Valve
- Governor Electronic Isochronous
- 24V Battery System & Cables
- Air Cleaner (Dry Single Stage)
- Catalyst / Silencer Mounted
  Flexible Fuel Connector
- EPA Certified

#### Generator

- Brushless Single Bearing
- Automatic Voltage Regulator
- $\pm$  0.50% Voltage Regulation
- 4 Pole, Rotating Field
- 125°C Standby Temperature Rise
- 100% of Rated Load One Step
- 5% Maximum Harmonic Content
- NEMA MG 1, IEEE and ANSI Standards Compliance for Temperature Rise

### Additional

- Single Source Supplier
- UL 2200 & cUL Listed
- CSA Certified
- Seismic Certified to IBC 2021
- NFPA 110 / CSA C282 Compliant
- Microprocessor Based Digital Control Panel Mounted in NEMA 12 Enclosure
- Base Structural Steel
- Main Line Circuit Breaker Mounted & Wired
- Battery Charger 24V 5 Amp
- Jacket Water Heater -20°F 5000W 240V w/Isolation Valves
- Vibration Isolation Mounts (Pad Type)
- 2 Year / 2000 Hour Standby Warranty
- Standard Colors White / Gray

## 400 kWe



# Application Data

Engine			
Manufacturer:	Power Solutions International	Displacement - Cu. In. (lit):	1,338 (21.9)
Model:	21.9L	Bore - in. (cm) x Stroke - in. (cm):	5.04 (12.8) x 5.59 (14.2)
Туре:	4-Cycle	Compression Ratio:	10.5 : 1
Aspiration:	Turbo Charged, CAC	Rated RPM:	1800
Cylinder Arrangement:	12 Cylinder Vee	Max HP Stby (kWm):	684 (510)
Exhaust System			Standby
Gas Temp. (Stack): °F (°C)			1,136 (613)
Gas Volume at Stack Temp: CFM	(m³/min)		2,529 (71.6)
Maximum Allowable Exhaust Rest	riction (Post Catalyst): in. H2O (kPa)		7.40 (1.85)
Cooling System			
Ambient Capacity of Radiator: °F	(°C)		122 (50.0)
Maximum Allowable Static Pressu	re on Rad. Exhaust: in. H2O (kPa)		0.50 (0.12)
Water Pump Flow Rate: GPM (lit/r	nin)		151 (572)
Heat Rejection to Coolant: BTUM	(kW)		29,345 (514)
Heat Rejection to CAC: BTUM (kW)			3,686 (64.5)
Heat Radiated to Ambient: BTUM	(kW)		8,251 (144)
Air Requirements			
Aspirating: CFM (m³/min)			829 (23.5)

Air Flow Required for Rad. Cooled Unit: CFM (m³/min) Air Flow Required for Heat Exchanger/Rem. Rad. CFM (m³/min)

Consult Factory For Remote Cooled Applications

39,995 (1,132)

	Standby	
Fuel Consumption	Natural Gas	LP
At 100% of Power Rating: ft3/hr (m3/hr)	4,521 (128)	1,401 (39.6)
At 75% of Power Rating: ft3/hr (m3/hr)	3,550 (100)	1,119 (31.7)
At 50% of Power Rating: ft3/hr (m3/hr)	2,683 (75.9)	860 (24.3)
Fuel Inlet Size: NPT		3.00"
Fuel Pressure Required: in. H2O (kPa)		11.0 (2.75)
Fluids Capacity		
Total Oil System: gal (lit)		10.6 (40.0)
Engine Jacket Water Capacity: gal (lit)		12.0 (45.4)
System Coolant Capacity: gal (lit)		51.0 (193)
All selected as a selection for		

All calculations based on natural gas fuel.

Deration Factors: Temperature: Derate 1.5% Per 10°F Over 97°F Air Inlet Temperature | Altitude: Derate 2.5% Per 1,000 ft Over 3,200 ft

# Gaseous Product Line

### 400 kWe



Four Configurable Status LEDs

START

1

Alarm Mute & Lamp Test Button

L Start Button

Close Generator (Manual Mode Only)

Generator Available LED

## DCP7310 Control Panel

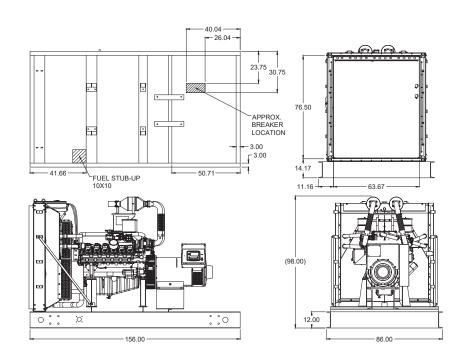
#### Standard Features

- Digital Metering
- Engine Parameters
- Generator Protection Functions
- Engine Protection
- CAN Bus (J1939) ECU Communications
- Windows-Based Software
- Multilingual Capability
- Remote Communications to DSE2548 Remote Annunciator
- 8 Programmable Contact Inputs
- 10 Contact Outputs
- RS485 Communicator Interface
- cULus Listed, CE Approved
- Event Recording
- IP 65 rating (with supplied gasket) offers increased resistance to water ingress
- NFPA 110 Level 1 Compatible

# Weights / Dimensions / Sound Data

Please allow 6-12 inches for height of exhaust stack.

	No Load	Full Load
OPU	84 dBA	87 dBA
Level 1	82 dBA	85 dBA
Level 2	77 dBA	80 dBA
Level 3	72 dBA	75 dBA



Module Display

0

Stop / Reset Mode

Manual Mode Button and Indicator

ᠿ

MANUA

1

Configurable Button

DIGITAL CONTROL PANEL

BLUE STAR

Power Systems Inc.

OPTION

AUTO

AUTO

.

•

ALARM

Auto Mode Button and Indicato

Menu Navigatior

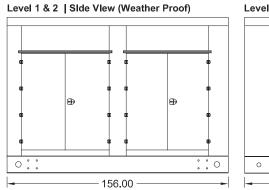
Open Generator – (Manual Mode Only)

Generator — Breaker LED

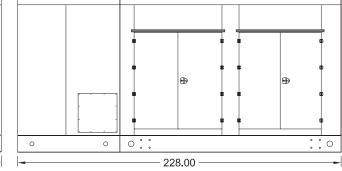
## 400 kWe

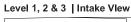


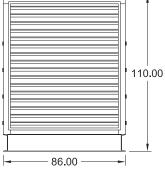
## Enclosures



## Level 3 | Side View (Sound Attenuated)







- All enclosure models are 200 MPH wind rating certified in accordance with IBC2021 and ASCE/SEI 7-16 standards.
- Level 2 & 3 enclosures include sound attenuation foam
- Level 3 enclosure includes frontal sound & exhaust hood.
- Enclosure height does not include exhaust stack.

American Owned



2250 Carlson Drive

#### Notes

- All specification sheet dimensions are represented in inches.
- All drawings based on standard 480 volt standby generator. Lengths may vary with other voltages. All drawings and dimensions subject to change without notice.
- All enclosures are based on the standard unit configuration. Any requested deviation can change dimensions.
- Sound data is measured at 23 feet (7 meters) in accordance with ISO 8528-10.
- All materials and specifications subject to change without notice.

North Mankato, Minnesota 56003 Phone + 1 507 345 1776 bluestarps.com

Blue Star Power Systems, Inc.

quote.bluestarps.com sales@bluestarps.com