SPECIFICATION SHEET

QUIET
CONNECTTM
Series RS25





Features and benefits

Robust product design and testing - The generator is designed to operate under extreme environmental conditions including cold weather starts at as low as -40°F. The generator is tested and certified per the latest EPA, UL and IBC Seismic standards and is capable of meeting NFPA110 requirements when equipped with the necessary accessories and properly installed.

Flexible exercise mode - The innovative, flexible exercise mode enables the generator to exercise at a time, frequency and duration that suits the customer's preference - as little as 2 minutes every 6 months - reducing unnecessary fuel consumption, emissions and noise.

Advanced enclosure design - The aesthetically appealing enclosure incorporates special designs that deliver the quietest generator of its kind. Aluminum material plus durable powder coat paint provides the best anti- corrosion performance. The generator set enclosure has been evaluated to withstand 180 mph wind loads in accordance with ASCE 7-10. The intelligent design has removable panels and service doors to provide easy access for service and maintenance.

Control system - The PowerCommand® electronic control is standard equipment and provides total generator set system integration including automatic remote starting/stopping, precise frequency and voltage regulation, alarm and status message display, output metering, auto-shutdown at fault detection and NFPA 110 level 1 compliance.

Self-diagnostics and easy service - The PowerCommand® electronic control provides industry- leading self-diagnostic capabilities. In addition, critical components of the generator are designed to ensure service and preventive maintenance can be completed in a short period of time.

Weight, size, and sound level

Weight: 1109 lbs. (503 kg)

Size: Length 72 in (1829 mm), width 34 in (864 mm), height 45.5 in (1156 mm)

Sound: 69 dB(A) at 23 ft. (7 m) with sound level 1 enclosure

Series	Model	Phase	Voltage (V)	Frequency (Hz)	Rated amps ¹ (NG/LPV fuel)	Circuit breaker (Amps)
RS25	C25 N6	1	120/240	60	104.2/104.2	125
		3	120/208	60	86.7/86.7	100
		3	120/240	60	75.2/75.2	90

¹Derating guidelines: Natural Gas: Engine power available up to 0m (0 ft) at ambient temperatures up to 25°C (77°F). Above these elevationsderate at 4% per 305 m (1000 ft) and 2% per 10°C above 25°C (77°F). Propane: Engine power available up to 114 m (375 ft) at ambient temperatures up to 25°C (77°F). Above these elevations derate at 4% per 305 m (1000 ft) and 2% per 10°C above 25°C (77°F).

Product features

Engine

- Natural gas/propane 1800 rpm engine
- Engine air cleaner normal duty
- · Electronic governor, isochronous
- Engine starter, 12 VDC motor
- Shutdown low oil pressure
- Extension oil drain
- Engine oil included

Fuel system

Single fuel – natural gas or propane vapor, field selectable

Alternator

- 60 Hz, 1 phase, 4 lead, or 3 phase, 12 lead, 120° C temperature rise at 40° C ambient
- Exciter/voltage regulator torque match

Control

- PowerCommand 1.1
- Display language English
- Control mounting, right facing

Electrical

- Single circuit breaker, UL certified, right-side mounted
- Battery charging alternator, normal duty
- Battery charger 6 Amp, regulated

Cooling

- Generator set cooling capability 50° C
- Shutdown low coolant level
- Engine coolant 50/50 mixture
- Extension coolant drain

Enclosure

- Aluminum enclosure Sound Level 1 with muffler installed, sandstone color
- Wind rating 180 mph

Code compliance

- UL 2200
- EPA emissions, emergency, stationary, 40CFR60
- IBC Seismic
- NFPA 110 capable

Generator set application

- Coolant heater
- Crank case vent heater
- Large battery rack
- Flexible fuel line
- Literature (English) operator's manual, installation quick guide and manual, service manual

Packaging

Shipping pallet, poly bag

Generator set performance

Governor regulation class: ISO 8528 Part 1 Class G3 Voltage regulation, no load to full load: ±1.0%

Random voltage variation: ±1.0% Frequency regulation: Isochronous

Random frequency variation: ± 0.25% @ 60 Hz Radio frequency emissions compliance: FCC code

Title 47 part 15 Class B

Engine Specifications

Design: Naturally Aspirated Bore: 86.5 mm (3.4 in) Stroke: 100.0 mm (3.94 in)

Displacement: 2.4 liters (143.5 in3) **Cylinder block:** Cast iron, in-line 4 cylinder

Battery capacity: 550 Amps at ambient temperature of 0° F

to 32° F (-18° C to 0° C)

Battery charging alternator: 50 Amps Starting voltage: 12-Volt, negative ground Lube oil filter type(s): Spin -on with relief valve Standard cooling system: 50° C (122° F) ambient

cooling system

Rated speed: 1800 rpm

Fuel supply pressure

Minimum: kPa (in H2O): 1.5 (6.0) **Maximum:** kPa (in H2O) 3.5 (14.0)

Warranty

Base warranty – 2-year standby **Extended warranties available**

Typical fuel consumption

Fuel consumption - natural gas

Load:	1/4	1/2	3/4	Full
ft ³ /hr:	123.8	185.7	247.6	309.5
m³/hr:	3.5	5.2	6.9	8.7

Fuel consumption - LP vapor

Load:	1/4	1/2	3/4	Full
ft³/hr:	51.5	75.6	99.6	125.4
m³/hr:	1.4	2.1	2.8	3.5
gal/hr	1.4	2.1	2.8	3.5

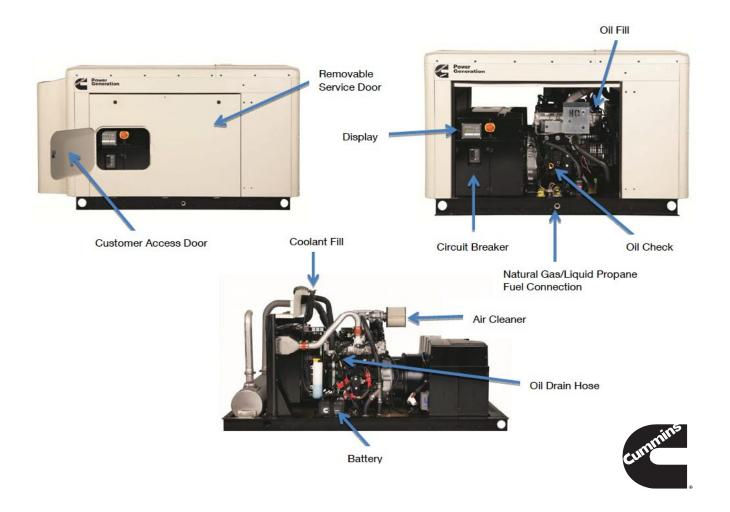
Conversion factor:

 $8.58 \text{ ft}^3 = 1 \text{ lb.}$

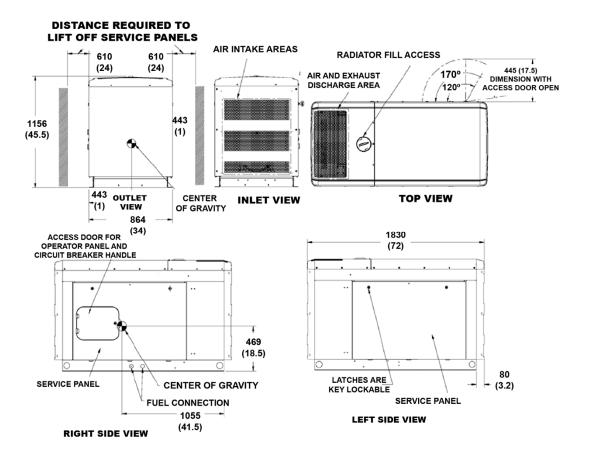
0.535m³ = 1 kg

 $36.39 \text{ ft}^3 = 1 \text{ gal}$

Easy service and installation

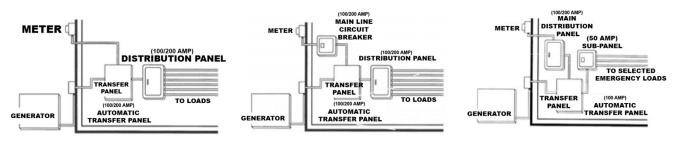


Basic dimensions



Note: This outline drawing is provided for general reference only and is not intended for use in design or installation. For more information, see Operators and Installation manuals or contact your dealer for assistance.

Automatic transfer panel configurations



Typical service entrance ATS model installation (100/200A)

Typical non-service entrance ATS model installation (100/200A)

Dedicated emergency standby service system (100/200A)

Accessories

- HMI211RS in-home display, including pre-configured 12-inch harness
- HMI211 remote display, including pre-configured 12-inch harness
- HMI220 remote display
- Auxiliary output relays (2)
- Auxiliary configurable signal inputs (8) and relay outputs (8)
- Annunciator RS 485
- Internet monitoring device PowerCommand 500
- Battery chargers stand-alone, 12V
- Enclosure Sound Level 1 to Sound Level 2 upgrade kit
- Enclosure paint touch up kit
- Base barrier elevated generator set
- Alternator heater
- Maintenance and service kit
- Engine lift kit









Standby rating based on: Applicable for supplying emergency power for the duration of normal power interruption. No sustained overload capability is available for this rating. (Equivalent to fuel stop power in accordance with ISO3046, AS2789, DIN6271 and BSS514) nominally rated. See T030.



Back feed to a utility system can cause electrocution and/or property damage. Do not connect to any building electrical except through an approved device or after building main breaker is open.

Transfer switch (sold separately)

- Automatic Transfer Switches available at various amperages. (Refer to NAS-5810-EN, A-1568, S-1639)
- Service Entrance models are also available, which helps reduce the installation cost.
- All models listed to UL 1008 standard.
- Available for both indoor and outdoor applications.
- Compatibility with Cummins generator set helps reduce the installation time for the complete application.

Warranty policy

Cummins RS liquid cooled generator set models come with a 2-year base warranty when used in EPA-Stationary Emergency application. The RA series Automatic Transfer Switches come with a 2-year base warranty. Extended warranty options are available. Please contact your Cummins dealer for details.

After sale support

Largest dealer support network

Cummins generator sets are supported by the best trained and certified dealer network in the industry. This network of knowledgeable dealers will help you select the right generator for your application and advise you on associated accessories for your generator. Cummins dealers can also help answer any questions you may have regarding operation and maintenances requirements of the generators. Certified dealers also offer a complete selection of commonly used generator set maintenance parts and manuals.

Manuals: Operation and installation manuals ship with the generator set. To obtain additional copies or other manuals for this model, see your dealer. To easily locate the nearest certified dealer for Cummins generators in your area, or for more information, contact us at 1-800-344-0039 or visit power.cummins.com.

Contact your dealer for more information.

Cummins Inc. Box 3005 Columbus, IN 47202-3005 U.S.A.

1-800-CUMMINS™ (1-800-286-6467) cummins.com

NAS-5775-EN (7/21)

©2021 Cummins Inc

